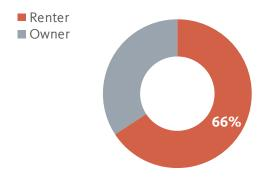
### When Renters Rise, Cities Thrive

#### Miami #RenterWeekofAction

The United States is increasingly a renter nation, especially since the foreclosure crisis. Today, 107 million people live in renter households, and renters are contributing ever more to the economic, social, and cultural vitality of neighborhoods and cities. They could be contributing even more if it were not for skyrocketing rents and stagnant wages. When the rent is too high, little is left over for basics like food, transportation, health care, and education. Millions of families are increasingly at risk of eviction and homelessness.

# Renters represent a majority of residents in Miami...



Miami's renter population is 272,400 strong, an **increase of 26% since 2000.** 

...but they are burdened by rising rents and low wages.

**66%** pay too much for housing\*

- Renters already contribute nearly \$3.1
  billion each year to the Miami economy.\*\*
- If rents were more affordable, renters and the city would be much better off.

#### If all Miami renters paid only what they could afford on housing...

...they would have an extra \$440 million to spend in the community each year, or

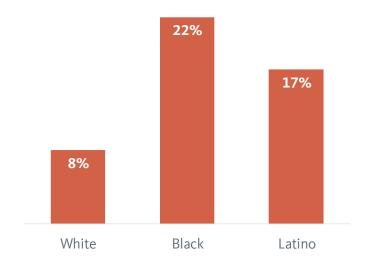
\$6,600 per household\*\*\*

This would cover the basics for a two-person household, like:

- nearly 1.5 times an entire food budget,
- 84% of the cost of child care,
- 79% of transportation costs, or
- full tuition at a Florida public university.

Everyone would be better off, and racial inequities would shrink.

Increase in yearly disposable income by race:



#### Rents and cost burdens are on the rise. Since 2000, renters have experienced:

29% increase in median rent \*\*\*

63%

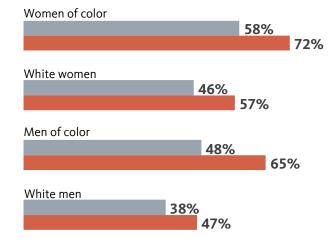
### increase in cost-burdened households

#### Women of color continue to face the steepest burdens.

Share of renters paying more than 30% of income on housing by race and gender

**2000** 

**2015** 



# Miami thrives when its renters thrive. #RenterWeekofAction calls for:

- 1) Renter rights including just cause eviction, stronger code enforcement, rent control, and anti-displacement protections—with real enforcement infrastructure.
- 2) Tenants' right to organize and bargain collectively.
- **3) Community control over land and housing** through land trusts, cooperatives, and non-market solutions for affordable homes.
- **4) An end to Wall Street giveaways** because home is a human right, not a commodity for the wealthy.
- **5) Full funding for HUD** so that every income-eligible family in the nation has a home.

Data analysis from the National Equity Atlas, a partnership between PolicyLink and the USC Program for Environmental and Regional Equity (PERE). **Sources:** 2015 5-Year American Community Survey and 2000 Decennial Census microdata from the Integrated Public Use Microdata Series, the MIT Living Wage Calculator, and the College Board.

**Notes:** Unless otherwise noted, "renters" refers to renter-occupied households. All data by race and gender are determined by the race and gender of the household head and are only reported if the sample size is sufficient. All racial/ethnic groups are non-Latino (except for Latinos) and women/men of color include all persons who do not identify as non-Hispanic White. All dollar values in 2015 dollars. "Disposable income" is defined as

For more information:

www.homesforall.org/renterweekofaction

household income minus housing costs (rent and utilities). \*We use the common standard of spending no more than 30 percent of income on housing costs to measure affordability at the household level, also called housing burden. \*\*Renter contributions to the local economy are defined as income minus housing costs (disposable income). \*\*\*Potential increase in disposable income per rent-burdened household. Data on living expenses are at the county level from the MIT Living Wage Calculator for a household comprising one adult and one child. Data on education expenses at public four-year colleges are from the College Board and are at the state level for 2015. \*\*\*\*Real, inflationadjusted increase.

PolicyLink CarsonWatch

